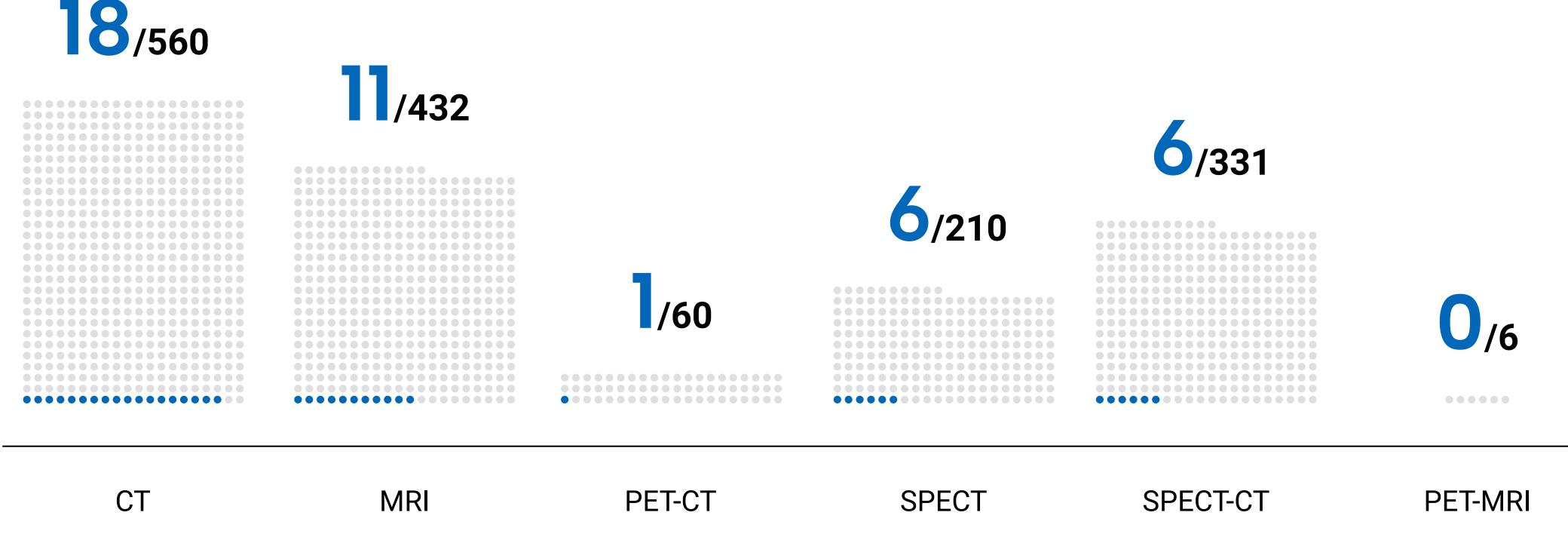
Medical Imaging in Canada 2022-2023

Summary for Saskatchewan

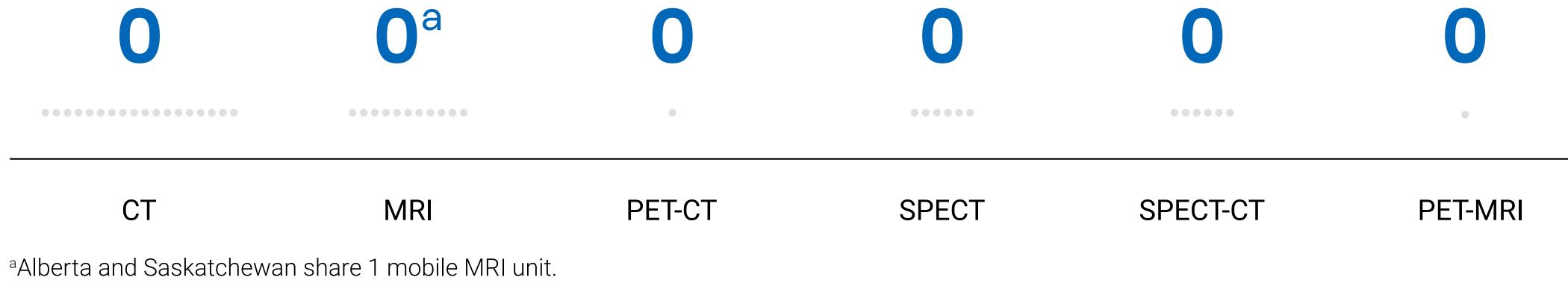
The Canadian Medical Imaging Inventory (CMII) collects data on advanced medical imaging equipment across Canada to help support health care decision-making. The results of the national imaging survey are published in a comprehensive Provincial and Territorial Overview report, and as part of a series of reports that include CT, MRI, PET-CT, PET-MRI, SPECT, and SPECT-CT. This provincial summary consolidates the Saskatchewan data from these reports. If you are a customer and require additional imaging equipment information, or are interested in participating in future surveys, contact cmii@cda-amc.ca.

Number of Imaging Units Out of National Total for 2022–2023


Machines in Total



Mobile Equipment



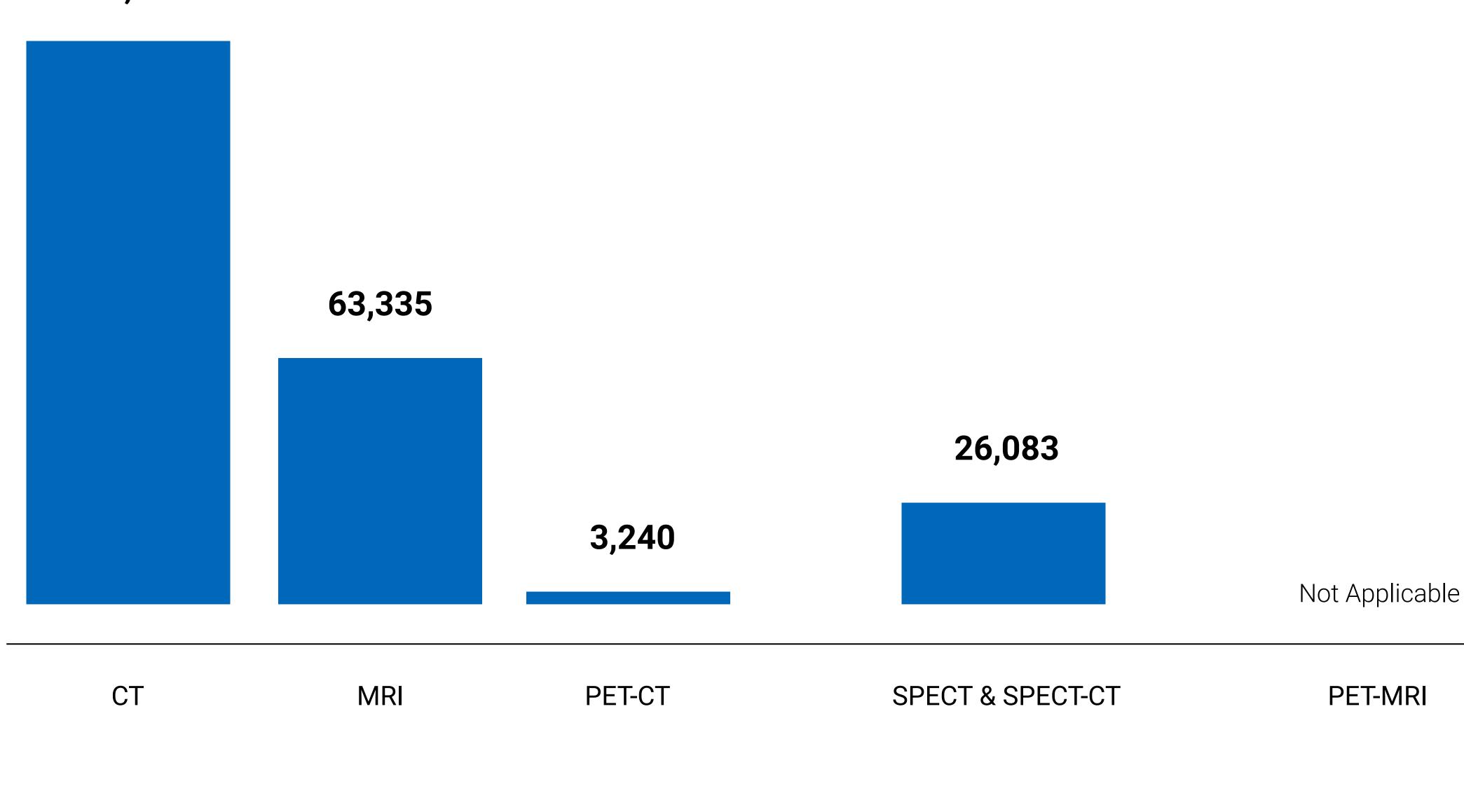
Units per Million Population



Exams per Year

144,903

Number of Exams for Each Modality in Saskatchewan



118.6 51.9

Exams per 1,000 People

CT	MRI	PET-CT	SPECT & SPECT-CT	PET-MRI
Hours of Or	eration			

2.7

21.4

Not Applicable

Not Applicable

PET-MRI

PET-MRI

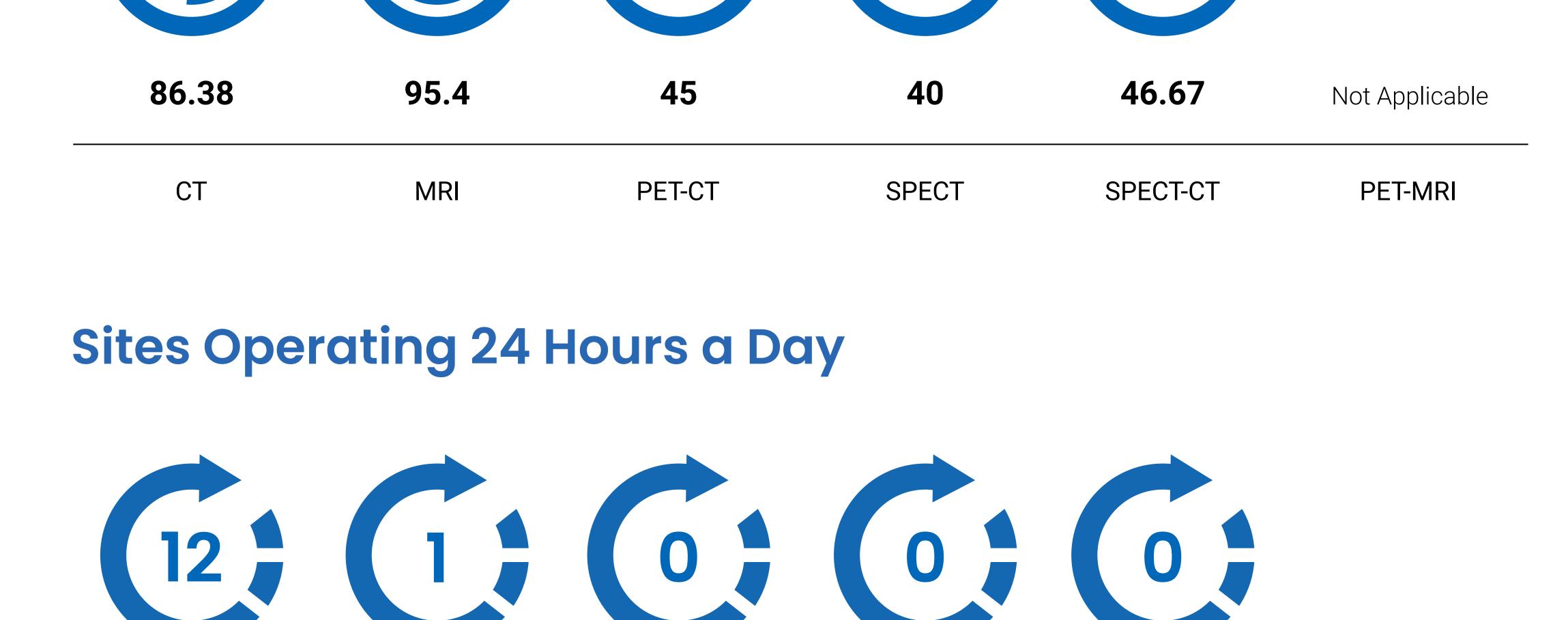
CT

23

Data Limitations

Newest

Average Hours of Operation per Week



SPECT

SPECT-CT


19

PET-CT

Sites Operating on Weekends

23

MRI



26

MRI **SPECT** SPECT-CT PET-CT

30

Technical information, including the age of machines, was incomplete for some sites. If the age of equipment was not available, it was excluded from the calculation of averages. Similarly, for some survey questions, a low number of responses were received by participating sites, warranting caution when interpreting the data. Examination data supplied by jurisdictional validators in the last fiscal or calendar year were preferentially used over survey data, as not all sites reported examination data. Additional details on the methodology used for the collection of these data are

available in the 2022-2023 CMII Methods document located on the CMII webpage. **CMII National Survey Reports** For the 2022-2023 national survey, a series of reports have been published that include national and jurisdiction-level information on advanced medical imaging modalities and resources: Canadian Medical Imaging Inventory 2022–2023: CT

Canadian Medical Imaging Inventory 2022–2023: SPECT and SPECT-CT

 Canadian Medical Imaging Inventory 2022–2023: MRI Canadian Medical Imaging Inventory 2022–2023: PET-CT and PET-MRI

- Canadian Medical Imaging Inventory 2022-2023: Provincial and Territorial Overview • Canadian Medical Imaging Inventory 2022-2023: The Medical Imaging Team

Canadian Medical Imaging Inventory 2022–2023: Methods

Disclaimer

Canada's Drug Agency was established by Canada's federal, provincial, and territorial governments to be a trusted source of independent information and advice

for the country's publicly funded health care systems.

L'Agence des médicaments du Canada

Canada's Drug Agency

Canada's Drug Agency receives funding from Canada's federal, provincial, and territorial governments. This material is made available for informational purposes only and no representations or warranties are made with respect to its fitness for any particular purpose; this document should not be used as a substitute for professional medical advice or for the application of professional judgment in any decision-making process. Users may use this document at their own risk. Canada's Drug Agency does not guarantee the accuracy, completeness, or currency of the contents of this document. Canada's Drug Agency is not responsible for any errors or omissions, or injury, loss, or damage arising from or relating to the use of this document and is not responsible for any third-party materials contained or referred to herein. Subject to the aforementioned limitations, the views expressed herein do not necessarily reflect the views of Health Canada, Canada's provincial or territorial governments, other Canada's Drug Agency funders, or any third-party supplier of information. This document is subject to copyright and other intellectual property rights and may only be used for noncommercial, personal use or private research and study.